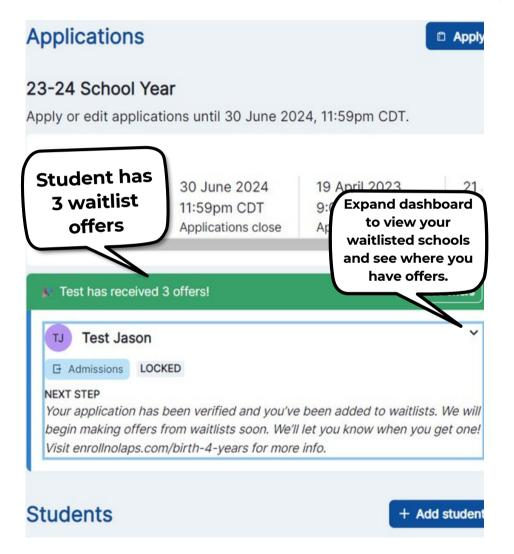
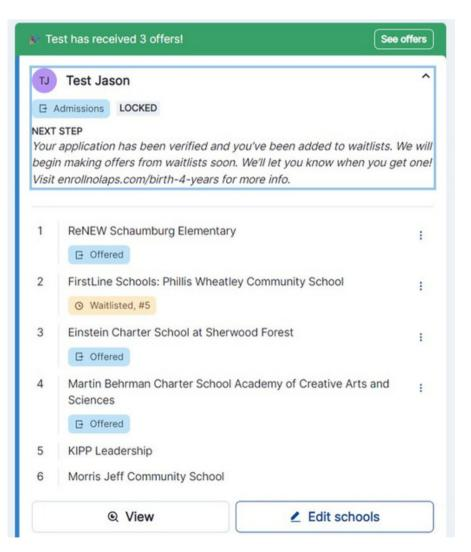
# Where can I find my waitlist offers?

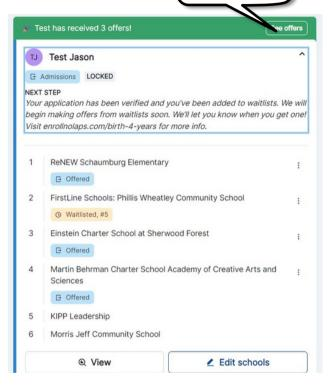
# You can find your waitlist offers on your application dashboard at <u>apply.avela.org/nolaps</u>.





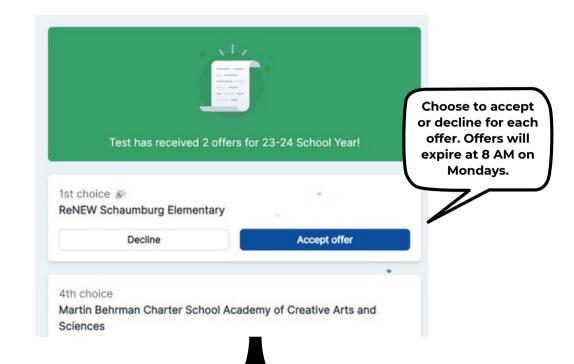
#### How do I accept/decline my offers?

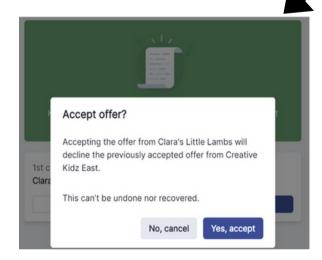
Start at your dashboard and click "See offers".

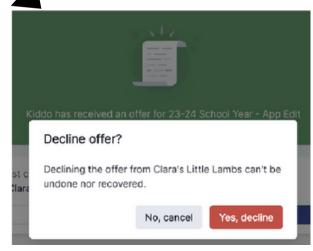


You get an offer warning because if you accept an offer your child will lose their current placement. You cannot get this seat back.

If you change your mind you will have to add your child back to the school or center's waitlist.

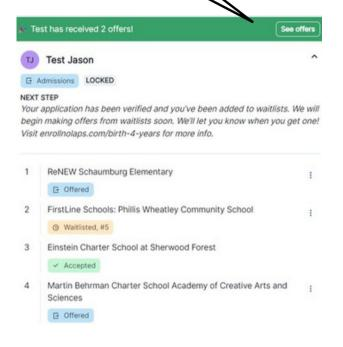




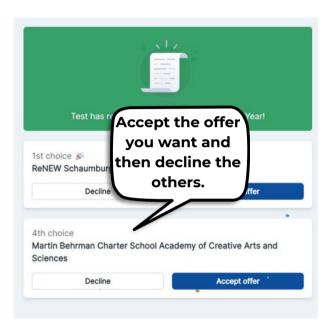


How do I decline an offer if I get more than one offer?

If you receive multiple offers, you can accept only one offer and will decline the others.

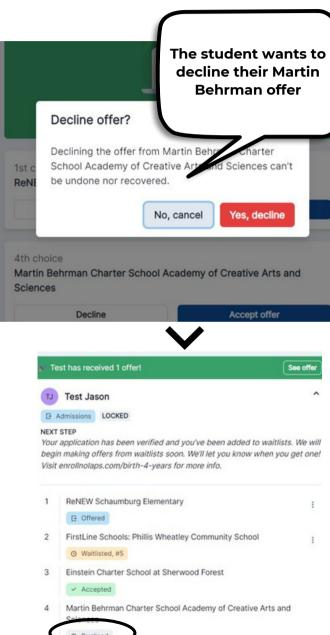


Click "See Offer"



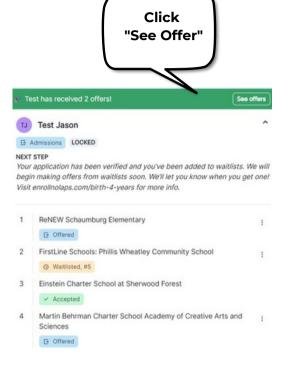
IF YOU DECLINE A SCHOOL BUT YOU WANT TO ADD IT BACK, YOU MUST GO THROUGH THE WAITLIST PROCESS AGAIN FOR THAT SCHOOL.

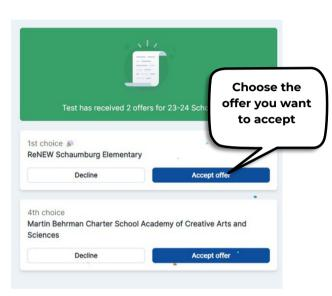
(See Managing Waitlists Document)



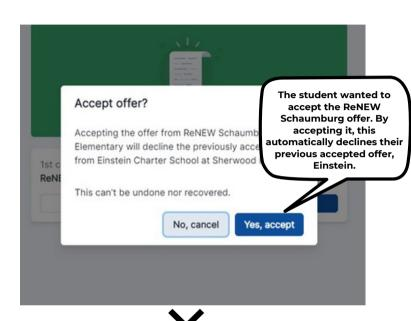
How do I accept an offer if I have more than one offer?

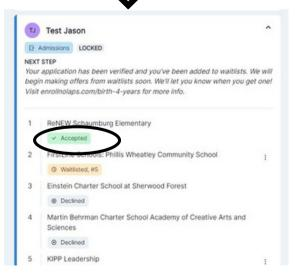
If you receive multiple offers, you can accept only one offer and will decline the others.





IF YOU ALREADY ACCEPTED A SCHOOL, ACCEPTING ANOTHER SCHOOL AUTOMATICALLY DECLINES THEIR PREVIOUS ACCEPTED OFFER.





#### **EARLY CHILDHOOD WAITLIST OFFERS** 2023-2024

#### **Connect** with us!



HOME EXPLORE OUR SCHOOLS BIRTH-4 YEARS K-12 RESOURCES CONNECT [] 504-547-6652





# **NEED ASSISTANCE? CONTACT US!**



CALL AND LEAVE A MESSAGE 504-547-6652



THE HELPDESK



VISIT ONE OF THE RESOURCE CENTERS

# **Family Resource Centers**

Our Student and Community Advisors would love to hear from you! Visit one of our Family Resource Centers today.